

# CHIR20003 Clinical Practice 2

Term 2 - 2018

Profile information current as at 03/05/2024 12:28 am

All details in this unit profile for CHIR20003 have been officially approved by CQUniversity and represent a learning partnership between the University and you (our student). The information will not be changed unless absolutely necessary and any change will be clearly indicated by an approved correction included in the profile.

# **General Information**

## Overview

Clinical Practice 2 provides you with the second block of practical experience in a chiropractic clinic. You will work at a clinical level of proficiency and will be expected to perform as a functional team member under moderate guidance of the clinic supervisors. You will be expected to demonstrate a higher level of knowledge and skills as compared to Clinical Practice 1 and contribute to patient assessment and treatment. You will also be expected to demonstrate proficiency in knowledge and understanding of chiropractic procedures, processes and documentation, building on the practical experience gained in the first placement.

## **Details**

Career Level: Postgraduate

Unit Level: Level 9 Credit Points: 12

Student Contribution Band: 8

Fraction of Full-Time Student Load: 0.25

# Pre-requisites or Co-requisites

Prerequisite: CHIR20002 Clinical Practice 1

Important note: Students enrolled in a subsequent unit who failed their pre-requisite unit, should drop the subsequent unit before the census date or within 10 working days of Fail grade notification. Students who do not drop the unit in this timeframe cannot later drop the unit without academic and financial liability. See details in the <u>Assessment Policy and Procedure (Higher Education Coursework)</u>.

# Offerings For Term 2 - 2018

- Brisbane
- Mackay
- Sydney

# Attendance Requirements

All on-campus students are expected to attend scheduled classes – in some units, these classes are identified as a mandatory (pass/fail) component and attendance is compulsory. International students, on a student visa, must maintain a full time study load and meet both attendance and academic progress requirements in each study period (satisfactory attendance for International students is defined as maintaining at least an 80% attendance record).

## Website

This unit has a website, within the Moodle system, which is available two weeks before the start of term. It is important that you visit your Moodle site throughout the term. Please visit Moodle for more information.

# Class and Assessment Overview

## Recommended Student Time Commitment

Each 12-credit Postgraduate unit at CQUniversity requires an overall time commitment of an average of 25 hours of study per week, making a total of 300 hours for the unit.

# Class Timetable

## **Regional Campuses**

Bundaberg, Cairns, Emerald, Gladstone, Mackay, Rockhampton, Townsville

#### **Metropolitan Campuses**

Adelaide, Brisbane, Melbourne, Perth, Sydney

# **Assessment Overview**

1. Portfolio

Weighting: 70%

2. Professional Practice Placement

Weighting: Pass/Fail 3. **Examination** Weighting: 30%

# Assessment Grading

This is a graded unit: your overall grade will be calculated from the marks or grades for each assessment task, based on the relative weightings shown in the table above. You must obtain an overall mark for the unit of at least 50%, or an overall grade of 'pass' in order to pass the unit. If any 'pass/fail' tasks are shown in the table above they must also be completed successfully ('pass' grade). You must also meet any minimum mark requirements specified for a particular assessment task, as detailed in the 'assessment task' section (note that in some instances, the minimum mark for a task may be greater than 50%). Consult the <u>University's Grades and Results Policy</u> for more details of interim results and final grades.

# **CQUniversity Policies**

## All University policies are available on the CQUniversity Policy site.

You may wish to view these policies:

- Grades and Results Policy
- Assessment Policy and Procedure (Higher Education Coursework)
- Review of Grade Procedure
- Student Academic Integrity Policy and Procedure
- Monitoring Academic Progress (MAP) Policy and Procedure Domestic Students
- Monitoring Academic Progress (MAP) Policy and Procedure International Students
- Student Refund and Credit Balance Policy and Procedure
- Student Feedback Compliments and Complaints Policy and Procedure
- Information and Communications Technology Acceptable Use Policy and Procedure

This list is not an exhaustive list of all University policies. The full list of University policies are available on the <u>CQUniversity Policy site</u>.

# Previous Student Feedback

# Feedback, Recommendations and Responses

Every unit is reviewed for enhancement each year. At the most recent review, the following staff and student feedback items were identified and recommendations were made.

## Feedback from Student Feedback

#### **Feedback**

Continue to make competencies as achievable as possible and still maintain time for manual adjusting practice.

#### Recommendation

Dedicate time to the manual adjusting practice and practice of the new specialty techniques. it is important that this time so it doesn't get taken over by other teaching

# Feedback from Student Feedback

#### **Feedback**

Practical sessions should be limited to manageable duration to avoid them becoming too repetitive.

#### Recommendation

Limit the length of time of practical class can run so students can focus on good quality practice sessions and provide good breaks for longer classes. Professional shifts are seldom longer than 4hrs plus straight without some sort of a break so if practical sessions can mimic this we would be creating work ready graduates.

## Feedback from Student Feedback

#### Feedback

Competencies should be a pass / fail OR competent, professional etc. instead of being a numeral mark

#### Recommendation

Competencies in CP1-3 will be changed to pass/fail to ensure standardization of assessment and standardization across campuses and examiners.

# **Unit Learning Outcomes**

# On successful completion of this unit, you will be able to:

- 1. Perform clinical assessment, decision making and management at a proficient level.
- 2. Display behaviour appropriate to a professional health care practitioner.
- 3. Apply theoretical knowledge and clinical skills to a proficient level in a broad range of conditions in the adult and paediatric populations.
- 4. Recognise and respond appropriately to the reactions of patients to acute illness or injury.
- 5. Explain the operational and clinical aspects of chiropractic care.
- 6. Effectively communicate with patients and other professionals under moderate clinical supervision.

The Learning Outcomes address the majority of elements and performance indicators of CCEA's Accreditation Standards: Unit 6 Patient Assessment, Unit 7 Diagnostic Decision Making, Unit 8 Planning of Patient Care, Unit 9 Implementation of Care, and Unit 3 Professional Interaction. There will be some elements addressed from Unit 10 Disease Prevention and Health Promotion and Unit 11 Professional Scientific Development.

The Learning Outcomes will be evident in continuing, supervised patient contact leading to participation in patient care.

# Alignment of Learning Outcomes, Assessment and Graduate Attributes





Introductory



Intermediate

Graduate \_ Level

Professional

Advanced

Alignment of Assessment Tasks to Learning Outcomes

Assessment Tasks	Lea	Learning Outcomes						
	1	:	2	3	4	5	5	6
1 - Portfolio - 70%	•		•	•	•	•	1	•
2 - Professional Practice Placement - 0%	•		•	•	•	•	1	•
3 - Examination - 30%				•		•	1	
Alignment of Graduate Attributes to Learning	) Outcor	nes						
Graduate Attributes		Learning Outcomes						
			1	. 2	3	4	5	6
1 - Knowledge			o	0	0		o	
2 - Communication			o	0	0	0	0	o
3 - Cognitive, technical and creative skills			o	0	٥	۰	0	0
4 - Research					٥			
5 - Self-management			0	0	0	0		0
6 - Ethical and Professional Responsibility			0	0	0	۰	0	٥
7 - Leadership								
8 - Aboriginal and Torres Strait Islander Cultures								
Alignment of Assessment Tasks to Graduate	Attribut	es						
Assessment Tasks	Gra	Graduate Attributes						
	1	2	3	4	5	6	7	8
1 - Portfolio - 70%	o	o	0	0	0	0		
2 - Professional Practice Placement - 0%	o	o	0		0	0		
3 - Examination - 30%	0	٥						

# Textbooks and Resources

# **Textbooks**

There are no required textbooks.

## **Additional Textbook Information**

There are no prescribed texts for the clinical placement unit.

The Back Letter will be useful for case work in CP2 - The Back Letter delivers in-depth information necessary to stay up-to-date on the diagnosis and treatment of spinal problems and back pain--information you can use immediately to benefit your patients and your practice.

# IT Resources

# You will need access to the following IT resources:

- CQUniversity Student Email
- Internet
- Unit Website (Moodle)

# Referencing Style

All submissions for this unit must use the referencing style: <u>American Psychological Association 6th Edition (APA 6th edition)</u>

For further information, see the Assessment Tasks.

# **Teaching Contacts**

**Andrew Dane** Unit Coordinator a.dane@cgu.edu.au

# Schedule

Week 1 -	09 Jul	2018
----------	--------	------

Module/Topic Chapter

Chiropractic Technique

Technique Practice, **Specialty Techniques** & Competencies

Case Work & Clinical Competencies

Case Work & Competencies

Rehabilitation

Outline Qualitative & Quantitative Testing

Lecture notes, recording and reading information available on Moodle

Basic Pharmacology Module 1

**Dermatology** Modules 1-2

Tuesday

**zoom tutorial** Pharm module 1

topics

Week 2 - 16 Jul 2018

Module/Topic

Chapter

Chiropractic Technique Technique Practice, Speciality Techniques & Competencies

Case Work & Clinical Competencies

Case Work & Competencies

Lecture notes, recording and reading information available on Moodle

Rehabilitation

Shoulder

Basic Pharmacology

Module 2

**Dermatology** 

Module 3

Tuesday zoom tutorial topics

Pharm module 2

# Week 3 - 23 Jul 2018

Module/Topic

Chapter

Chiropractic Technique Technique Practice, Speciality Techniques & Competencies

Case Work & Clinical Competencies

Case Work & Competencies

Lecture notes, recording and reading information available on Moodle

Rehabilitation

Elbow

Basic Pharmacology

Module 3

**Dermatology** 

Module 3

Tuesday zoom tutorial topics

Pharm module 3

Week 4 - 30 Jul 2018

Module/Topic

Chapter

Chiropractic Technique Technique Practice, Speciality Techniques & Competencies

Case Work & Clinical Competencies

Case Work & Competencies

Lecture notes, recording and reading information available on Moodle

Rehabilitation

Wrist & Hand

Basic Pharmacology

Module 4

**Dermatology** 

Module 3

Tuesday zoom tutorial topics

Pharm module 4

# Week 5 - 06 Aug 2018

Module/Topic

Chapter

Technique Practice, Speciality Techniques & Competencies

Case Work & Clinical Competencies

Chiropractic

Technique

Case Work & Competencies

Lecture notes, recording and reading information available on Moodle

**Rehabilitation** Hip

Basic Pharmacology

Module 5

**Dermatology** Module 3

Tuesday zoom tutorial topics

Pharm module 5

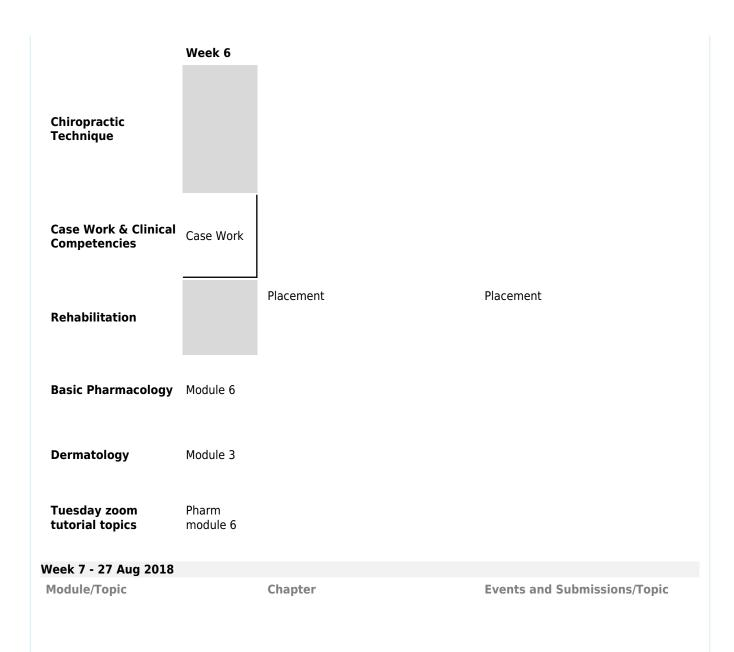
Vacation Week - 13 Aug 2018

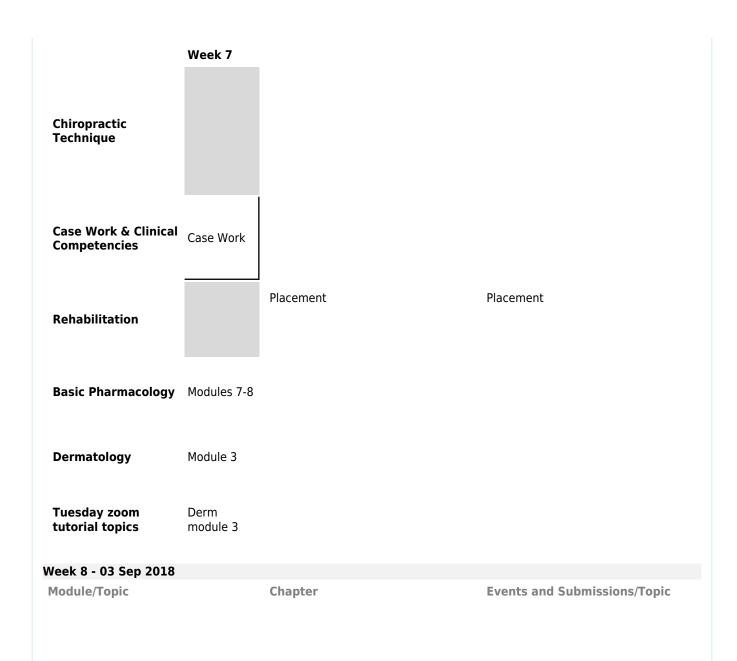
Module/Topic Chapter Events and Submissions/Topic

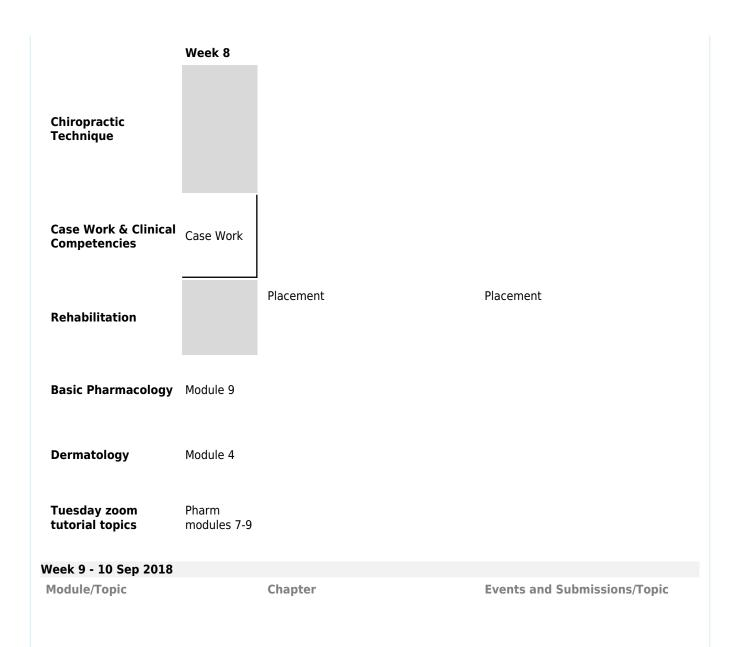
Mid term Mid term Mid term

Week 6 - 20 Aug 2018

Module/Topic Chapter Events and Submissions/Topic







Week 9 Chiropractic Technique Case Work & Clinical Case Work Competencies Placement Placement Rehabilitation Modules **Basic Pharmacology** 10-11 **Dermatology** Module 5 Pharm Tuesday zoom tutorial topics modules 10-11 Week 10 - 17 Sep 2018 Module/Topic Chapter **Events and Submissions/Topic** 

Chiropractic Technique

Technique Practice, Speciality
Techniques & Competencies

Case Work & Clinical Competencies

Case Work & Competencies

> Lecture notes, recording and reading information available on Moodle

Rehabilitation

Knee

**Basic** 

**Pharmacology** 

Module 12

**Dermatology** 

**Tuesday zoom** tutorial topics

Pharm module

# Week 11 - 24 Sep 2018

Module/Topic

Chapter

Chiropractic Technique Technique Practice, Speciality Techniques & Competencies

Case Work & Clinical Competencies

Case Work & Competencies

**Rehabilitation** Ankle & Foot

Lecture notes, recording and reading information available on Moodle

Portfolio Due: Week 11 Friday (28 Sept 2018) 5:00 pm AEST Placement Due: Week 11 Friday (28 Sept 2018) 5:00 pm AEST

Basic Pharmacology

**Dermatology** 

**Tuesday zoom** Detutorial topics -5

Derm modules 4

# Week 12 - 01 Oct 2018

Module/Topic

Chapter

Chiropractic Technique

Review

Case Work & Clinical Competencies

Review

OSCE / Exam Week

OSCE / Exam Week

Rehabilitation

Review

Basic Pharmacology Review

**Dermatology** Review

Tuesday zoom tutorial topics

Revision

Review/Exam Week - 08 Oct 2018

Module/Topic Chapter Events and Submissions/Topic

**Exam Week - 15 Oct 2018** 

Module/Topic Chapter Events and Submissions/Topic

# **Assessment Tasks**

# 1 Portfolio

# **Assessment Type**

Portfolio

## **Task Description**

- 1. Clinical Competencies 40% of the 70% Portfolio. Each competency will be assessed on a pass/fail (competent / not yet competent) basis, students must achieve 65% in each to be deemed competent. Competencies can be completed during the practical class or be recorded and submitted as a video. (NB. Technique competencies must be completed in class under supervision. Competencies should be completed on a weekly basis. Each student should achieve 65% or greater in all summative competencies to achieve 40%. If students are not deemed competent or do not complete the listed summative competencies that proportion will be deducted from their 40% portfolio percentage. Competencies can be attempted as many times as is possible, students are encouraged to try competencies as many times as possible and learn from the feedback provided. The list of required competencies is listed on Moodle.
- 2. Reflective Observations Ongoing from week 1 to 11. 30% of 70% portfolio. Weekly reflections should take place along side the competencies and other work within the unit. Reflections can be on any aspect of your course that you are having difficulty with. Reflective Journals should be completed on Mahara and submitted via secret url.

#### **Assessment Due Date**

Week 11 Friday (28 Sept 2018) 5:00 pm AEST Complete all competencies and submit Mahara url

#### **Return Date to Students**

Week 12 Friday (5 Oct 2018)

## Weighting

70%

#### **Assessment Criteria**

Competency Rubric and examination templates are available on Moodle.

Reflective Journal rubric and template (Chese Melt and 4-step) are available on Moodle.

## **Referencing Style**

• American Psychological Association 6th Edition (APA 6th edition)

#### **Submission**

Offline Online

# **Learning Outcomes Assessed**

- Perform clinical assessment, decision making and management at a proficient level.
- Display behaviour appropriate to a professional health care practitioner.
- Apply theoretical knowledge and clinical skills to a proficient level in a broad range of conditions in the adult and paediatric populations.
- Recognise and respond appropriately to the reactions of patients to acute illness or injury.
- Explain the operational and clinical aspects of chiropractic care.
- Effectively communicate with patients and other professionals under moderate clinical supervision.

## **Graduate Attributes**

- Knowledge
- Communication
- Cognitive, technical and creative skills
- Research
- Self-management
- Ethical and Professional Responsibility

# 2 Placement

# **Assessment Type**

**Professional Practice Placement** 

## **Task Description**

Student must complete 100hrs Placement hours, hours must be logged and signed for by your placement chiropractor on the placement log sheet. Students must attend and contribute to one placement mentor session each week while on placement. Placement chiropractors will be surveyed after the completion of all placements to discern appropriate behavior and professionalism while on placement. Students will be expected to adhere to behavior and professionalism expectations set out in CQUniversity's code of conduct and Chiropractic Discipline Clinic Education Manual while on placement.

# **Assessment Due Date**

Week 11 Friday (28 Sept 2018) 5:00 pm AEST

### **Return Date to Students**

Week 12 Friday (5 Oct 2018)

# Weighting

Pass/Fail

## **Assessment Criteria**

Placement is a Pass / Fail Assessment component. Student must complete 100hrs Placement hours, hours must be logged and sign for by your placement chiropractor on the log sheet provided. Student must attend and contribute to one weekly placement mentor session while on placement. Placement chiropractors will be surveyed on placement students behavior, professionalism while on placement.

## **Referencing Style**

• American Psychological Association 6th Edition (APA 6th edition)

#### **Submission**

Offline Online

## **Learning Outcomes Assessed**

- Perform clinical assessment, decision making and management at a proficient level.
- Display behaviour appropriate to a professional health care practitioner.
- Apply theoretical knowledge and clinical skills to a proficient level in a broad range of conditions in the adult and paediatric populations.
- Recognise and respond appropriately to the reactions of patients to acute illness or injury.
- Explain the operational and clinical aspects of chiropractic care.
- Effectively communicate with patients and other professionals under moderate clinical supervision.

## **Graduate Attributes**

- Knowledge
- Communication
- Cognitive, technical and creative skills
- Self-management
- Ethical and Professional Responsibility

# Examination

#### **Outline**

Complete an invigilated examination.

#### Date

During the examination period at a CQUniversity examination centre.

# Weighting

30%

## Length

120 minutes

## Minimum mark or grade

50%

#### **Exam Conditions**

Closed Book.

# **Materials**

Dictionary - non-electronic, concise, direct translation only (dictionary must not contain any notes or comments).

# **Academic Integrity Statement**

As a CQUniversity student you are expected to act honestly in all aspects of your academic work.

Any assessable work undertaken or submitted for review or assessment must be your own work. Assessable work is any type of work you do to meet the assessment requirements in the unit, including draft work submitted for review and feedback and final work to be assessed.

When you use the ideas, words or data of others in your assessment, you must thoroughly and clearly acknowledge the source of this information by using the correct referencing style for your unit. Using others' work without proper acknowledgement may be considered a form of intellectual dishonesty.

Participating honestly, respectfully, responsibly, and fairly in your university study ensures the CQUniversity qualification you earn will be valued as a true indication of your individual academic achievement and will continue to receive the respect and recognition it deserves.

As a student, you are responsible for reading and following CQUniversity's policies, including the **Student Academic Integrity Policy and Procedure**. This policy sets out CQUniversity's expectations of you to act with integrity, examples of academic integrity breaches to avoid, the processes used to address alleged breaches of academic integrity, and potential penalties.

## What is a breach of academic integrity?

A breach of academic integrity includes but is not limited to plagiarism, self-plagiarism, collusion, cheating, contract cheating, and academic misconduct. The Student Academic Integrity Policy and Procedure defines what these terms mean and gives examples.

## Why is academic integrity important?

A breach of academic integrity may result in one or more penalties, including suspension or even expulsion from the University. It can also have negative implications for student visas and future enrolment at CQUniversity or elsewhere. Students who engage in contract cheating also risk being blackmailed by contract cheating services.

## Where can I get assistance?

For academic advice and guidance, the <u>Academic Learning Centre (ALC)</u> can support you in becoming confident in completing assessments with integrity and of high standard.

## What can you do to act with integrity?



#### **Be Honest**

If your assessment task is done by someone else, it would be dishonest of you to claim it as your own



#### Seek Help

If you are not sure about how to cite or reference in essays, reports etc, then seek help from your lecturer, the library or the Academic Learning Centre (ALC)



## **Produce Original Work**

Originality comes from your ability to read widely, think critically, and apply your gained knowledge to address a question or problem